SPS

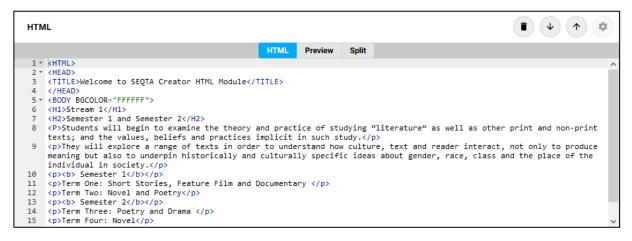
QCU101.19 - Creator modules: general category

The General category of modules contains the text-based modules as well as the Legacy editor.

HTML

The **HTML** module enables you to write HTML directly inside SEQTA Creator. In addition to basic HTML, you can also write JavaScript and use CSS to style your content.

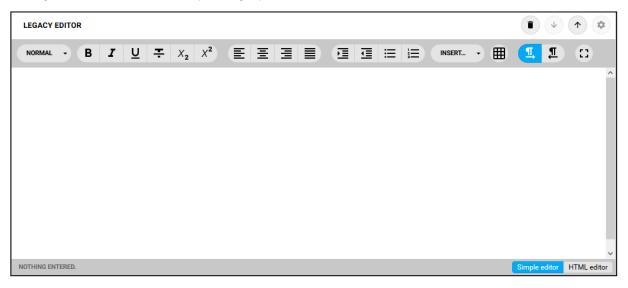
While editing content, users can swap between a full-width HTML editing experience and a split view, which lets you view changes made to content in real-time.



Legacy editor

The **Legacy editor** module provides users with content editing and management tools, including the ability to insert content such as images, resources and web content via the **Insert**... button and the option to switch to HTML editing.

Once the module is placed onto the canvas, you can click directly onto the canvass to edit. The configuration button will always be greyed out in the module.





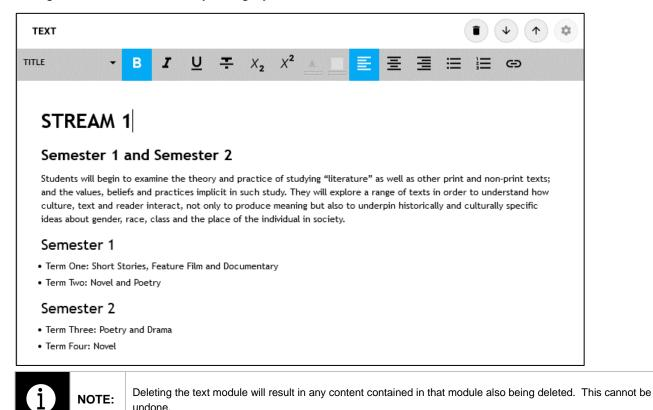
Deleting the legacy editor module will result in any content contained in that module also being deleted. This cannot be undone.

Text

The Text module provides extensive text management tools, including:

- Paragraph style selections: normal, title, heading, sub-heading, block quote and code block
- Text colour
- Highlight colour

Once the module is placed onto the canvas, you can click directly onto the canvass to edit. The configuration button will always be greyed out in the module.





The **Title** module provides a single line of text input and presents the text as a large-type title card. Click on the configure button to edit the title text.

TITLE	 ▼ ↑
9 English	
Content	
9 English	
Cancel	Apply

Related Quick guides

- QCU101.20 Creator modules: structure category
- QCU101.21 Creator modules: media category
- QCU101.22 Creator modules: engagement category
- QCU101.23 Creator modules: programme category